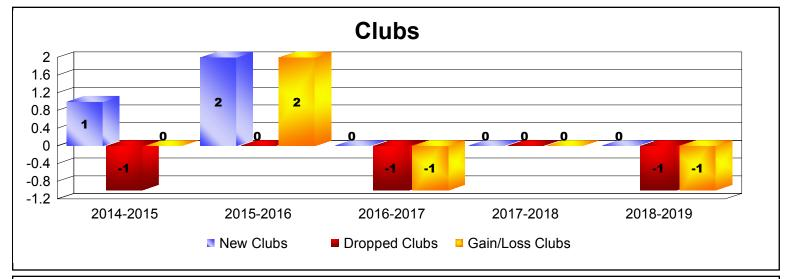
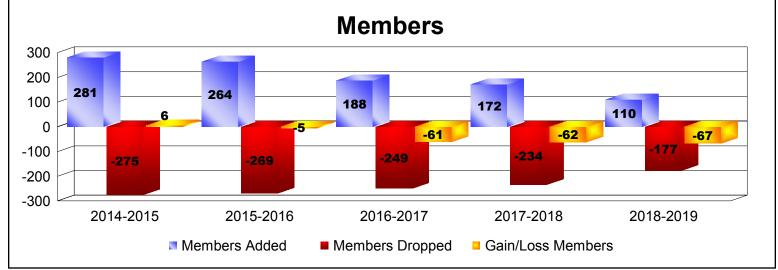
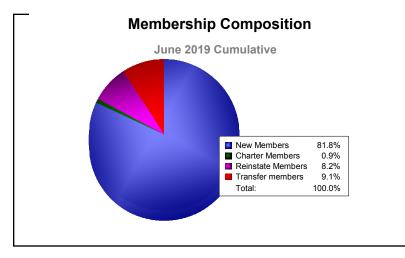
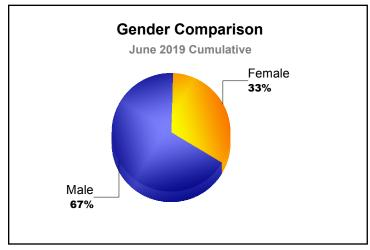
District 201N2 As of June 2019 Cumulative

Year	New Clubs	Dropped Clubs	Gain/ Loss Clubs	New Members	Charter Members	Reinstate Members	Transfer Members	Total Member Added	Total Members Dropped	Gain/ Loss Members
2014-2015	1	-1	0	229	23	4	25	281	-275	6
2015-2016	2	0	2	196	54	2	12	264	-269	-5
2016-2017	0	-1	-1	157	9	1	21	188	-249	-61
2017-2018	0	0	0	150	2	4	16	172	-234	-62
2018-2019	0	-1	-1	90	1	9	10	110	-177	-67
Average	1	-1	0	164	18	4	17	203	-241	-38









MBR0065 Page 1 of 1 10/3/2019 3:08:29PM